

Fund update

Mercer NZ Shares Fund Mercer Investment Funds

Quarter ending 31 December 2023

This fund update was first made publicly available on: 13 February 2024.

What is the purpose of this update?


This document tells you how the Mercer NZ Shares Fund has performed and what fees were charged. The document will help you to compare the fund with other funds. Mercer (N.Z.) Limited prepared this update in accordance with the Financial Markets Conduct Act 2013. This information is not audited and may be updated.

Description of this fund

The fund is a diversified portfolio of predominantly New Zealand shares across a range of industries and sectors. The fund may also invest in Australian shares. Environmental, Social and Governance characteristics are integrated into the underlying investment manager's investment process. The fund aims to provide a Gross Return¹ above the return of the S&P/NZX 50 Index (on a gross basis and including imputation credits) over a rolling three-year period.

Total value of the fund \$230,249,472
The date the fund started 5 June 1995

What are the risks of investing? Risk indicator for the Mercer NZ Shares Fund:



The risk indicator is rated from 1 (low) to 7 (high). The rating reflects how much the value of the fund's assets goes up and down. A higher risk generally means higher potential returns over time, but more ups and downs along the way.

To help you clarify your own attitude to risk, you can seek financial advice or work out your risk profile at www.sorted.org.nz/tools/investor-profiler

Note that even the lowest category does not mean a risk-free investment, and there are other risks that are not captured by this rating.

This risk indicator is not a guarantee of a fund's future performance. The risk indicator is based on the returns data for 5 years to 31 December 2023. While risk indicators are usually relatively stable, they do shift from time to time. The risk indicator will continue to be updated in future fund updates.

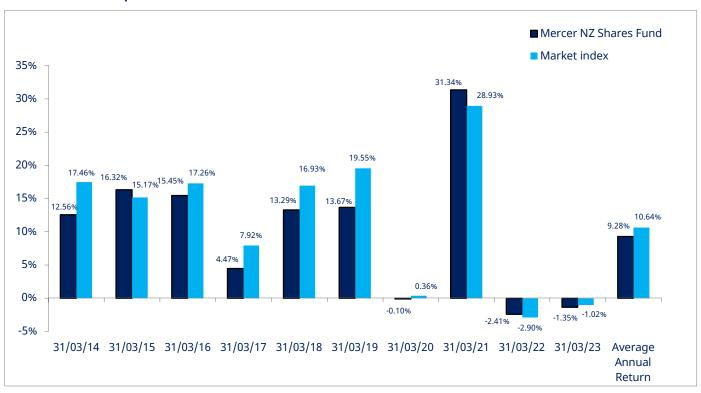
See the product disclosure statement (PDS) for more information about the risks associated with investing in this fund.

How has the fund performed?

	Average over past 5 years	Past year
Annual return ²	6.59%	2.63%
(after deductions for charges and tax)		
Annual return ²	7.42%	3.56%
(after deductions for charges but before tax)		
Market index annual return ²	6.79%	3.51%
(reflects no deduction for charges and tax)		

The market index annual return is based on the S&P/NZX 50 Gross Index (including imputation credits). Additional information about the market index is available on the offer register at **www.disclose-register.companiesoffice.govt.nz**.

Annual Return Graph³



This shows the return after fund charges and tax for each of the last 10 years ending 31 March. The last bar shows the average annual return for the last 10 years, up to 31 December 2023.

Important: This does not tell you how the fund will perform in the future.

Returns in this update are after tax at the highest prescribed investor rate (PIR) of tax for an individual New Zealand resident. Your tax may be lower.



What fees are investors charged?

Investors in the Mercer NZ Shares Fund pay fund charges. In the year to 31 March 2023 these were:

	% of net asset value
Total fund charges	0.78%
Which are made up of:	
Total management and administration charges	0.78%
Including:	
Manager's basic fee (excluding GST ⁴)	0.75%
Other management and administration charges (including GST)	0.03%
Total performance based fees	0.00%

Investors may also be charged individual action fees for specific actions or decisions (for example, for withdrawing from or switching funds). See the PDS for the Mercer New Zealand and Australian Shares Funds at **www.disclose-register.companiesoffice.govt.nz** for more information about those fees.

Small differences in fees and charges can have a big impact on your investment over the long term.

Example of how this applies to an investor

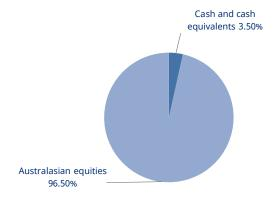
Ben had \$10,000 in the fund at the start of the year and did not make any further contributions. At the end of the year, Ben received a return after fund charges were deducted of \$263.00 (that is 2.63% of his initial \$10,000). Ben also paid \$0.00 in other charges. This gives Ben a total return after tax of \$263.00 for the year.



What does the fund invest in?

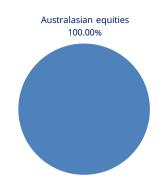
Actual investment mix

This shows the types of assets that the fund invests in.



Target investment mix

This shows the mix of assets that the fund generally intends to invest in.



Top 10 Investments⁵

Name	% of fund net assets	Туре	Country	Credit rating (if available)
Fisher & Paykel Healthcare Corporation Ltd	13.38%	Australasian equities	New Zealand	NA
Infratil Ltd	9.18%	Australasian equities	New Zealand	NA
Auckland International Airport Ltd	7.91%	Australasian equities	New Zealand	NA
Spark New Zealand Ltd	7.48%	Australasian equities	New Zealand	NA
Mainfreight Ltd	7.24%	Australasian equities	New Zealand	NA
Contact Energy Ltd	6.61%	Australasian equities	New Zealand	NA
Meridian Energy Ltd	4.60%	Australasian equities	New Zealand	NA
EBOS Group Ltd	3.96%	Australasian equities	New Zealand	NA
Fletcher Building Ltd	3.44%	Australasian equities	New Zealand	NA
Freightways Group Ltd	3.11%	Australasian equities	New Zealand	NA

The top 10 investments make up 66.91% of the fund.

Currency management

The underlying manager has discretion to hedge the fund's Australian dollar assets back to New Zealand dollars. The base position is for the Australian dollar exposure to be unhedged. See the Statement of Investment Policy and Objectives on the scheme register at **www.disclose-register.companiesoffice.govt.nz** for more information about currency management.

Hedging coverage, on a net of tax basis, for the Fund's exposure to foreign currency as at 31 December 2023 was 0.00%.



Key personnel

This shows the directors and employees who have the most influence on the investment decisions of the fund.

Name	Current Position	Time in current position	Previous/other position	Time in previous/other position
Ross Butler	Chair - Mercer (N.Z.) Ltd	0 years 8 months	Director - Mercer Investments (Australia) Limited (current)	10 years 4 months
Martin Lewington	CEO - Mercer (N.Z.) Ltd	14 years 10 months	Head of Investments - Mercer (N.Z.) Ltd	3 years 8 months
Kylie Willment	Chief Investment Officer, Pacific, Mercer Australia (Pty) Ltd	6 years 2 months	Senior Manager, Investment & Client Strategy - TCorp (NSW Treasury Corporation)	17 years 0 months
Padraig Brown	Chief Investment Officer New Zealand, Mercer (N.Z.) Ltd	- 1 year 7 months	Head of Real Estate Investment Management, Mercer Australia (Pty) Ltd	11 years 2 months
Robert Kavanagh	Head of Portfolio Management NZ - Merce (N.Z.) Ltd	9 years r 9 months	Vice President - Account Management, PIMCO Australia Pty Limited	7 years 0 months

Further information

You can also obtain this information, the PDS for the Mercer New Zealand and Australian Funds and some additional information from the offer register at **www.disclose-register.companiesoffice.govt.nz**.

Notes

- 1. Gross Return is the return before the deduction of tax, expense and fees and assumes all income is reinvested.
- 2. These returns are for the periods ending 31 December 2023.
- 3. The bar graph shows fund returns after the deduction of fees and tax, however, the market index returns are shown before any fees or tax are deducted.
- 4. GST is currently charged at 15% on 10% of the management fee in accordance with the non- binding IRD agreement with the Financial Services Council of New Zealand Incorporated on behalf of the funds management industry. GST on management fees is currently under review and therefore this percentage may change in the future.
- 5. The Top 10 investments have been calculated excluding operational cash.

