

Fund update

Mercer Ethical Leaders Balanced Fund¹ Mercer Investment Funds

Quarter ending 31 March 2023

This fund update was first made publicly available on: 28 September 2023 table and Annual Return Graph.

What is the purpose of this update?

This is a replacement fund update.

It replaces the 31 March 2023 Mercer Ethical Leaders Balanced Fund fund update first made publicly available on 3 May 2023.

The following change has been made in the replacement fund update:

Updated fund returns for the *Past year*,

Average over past 5 years and Average Annual

Return showing in the How has the fund performed?

Updated Example of how this applies to an investor.

This document tells you how the Mercer Ethical Leaders Balanced Fund has performed and what fees were charged. The document will help you to compare the fund with other funds. Mercer (N.Z.) Limited prepared this update in accordance with the Financial Markets Conduct Act 2013. This information is not audited and may be updated.

Description of this fund

The fund is a diversified portfolio with a slightly higher allocation to a mix of growth assets (e.g., shares and listed property) relative to a mix of income assets (e.g., cash and fixed income). The fund takes a sustainable investment approach and is managed to specific 'sustainable investment' criteria which prohibit investments in certain companies or activities, and encourage investment in companies with strong environmental, social and governance characteristics. This fund is governed by the Supplementary Sustainable Investment Policy and has been certified by the Responsible Investment Association of Australasia (RIAA).

The fund aims to provide capital growth over the longer-term with moderate levels of volatility and to outperform, over the medium term, the weighted average return of the market indices used to measure performance of the underlying funds/assets in which the fund invests.

Total value of the fund \$45,977,703

Date the fund started \$11 August 2009

What are the risks of investing?

Risk indicator for the Mercer Ethical Leaders Balanced Fund²:



The risk indicator is rated from 1 (low) to 7 (high). The rating reflects how much the value of the fund's assets goes up and down. A higher risk generally means higher potential returns over time, but more ups and downs along the way.

To help you clarify your own attitude to risk, you can seek financial advice or work out your risk profile at **www.sorted.org.nz**

Note that even the lowest category does not mean a risk-free investment, and there are other risks that are not captured by this rating.

This risk indicator is not a guarantee of a fund's future performance. The risk indicator is based on the returns data for 5 years to 31 March 2023. While risk indicators are usually relatively stable, they do shift from time to time. The risk indicator will continue to be updated in future fund updates.

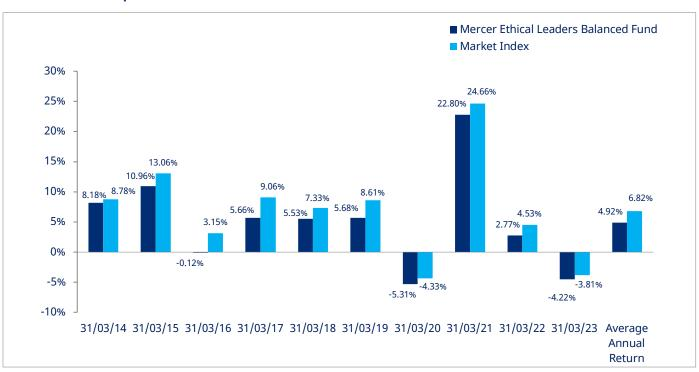
See the Product Disclosure Statement (PDS) for more information about the risks associated with investing in this fund.

How has the fund performed?

	Average over past 5 years	Past year
Annual return ³	3.88%	-4.22%
(after deductions for charges and tax)		
Annual return ³	4.38%	-4.36%
(after deductions for charges but before tax)		
Market index annual return ³	5.42%	-3.81%
(reflects no deductions for charges and tax)		

The market index annual return is based on the weighted average return of the market indices used to measure performance of the underlying funds/assets. The market index for the "Australasian equities" portion of the Fund has changed since the last fund update; it is now the S&P/NZX 50 Index including imputation credits. This change was made to align the index with other investment options managed by Mercer (N.Z.) Ltd. Additional information about the market index is available on the offer register at **www.disclose-register.companiesoffice.govt.nz**

Annual Return Graph⁴



This shows the return after fund charges and tax for each of the last 10 years ending 31 March. The last bar shows the average annual return for the last 10 years, up to 31 March 2023.

Important: This does not tell you how the fund will perform in the future.

Returns in this update are after tax at the highest prescribed investor rate (PIR) of tax for an individual New Zealand resident. Your tax may be lower.



What fees are investors charged?

Investors in the Mercer Ethical Leaders Balanced Fund are charged fund charges. In the year to 31 March 2022 these were:

	% of net asset value
Total Fund Charges	1.28%
Which are made up of:	
Total Management and Administration Charges	1.28%
Including:	
Manager's basic fee (excluding GST ⁵)	1.10%
Other management and administration charges (including GST)	0.18%
Total Performance Based Fees	0.00%

Investors may also be charged individual action fees for specific actions or decisions (for example, for withdrawing from or switching funds). See the PDS for the Mercer Ethical Leaders Diversified Funds at **www.disclose-register.companiesoffice.govt.nz** for more information about those fees.

Small differences in fees and charges can have a big impact on your investment over the long term.

Example of how this applies to an investor ⁶

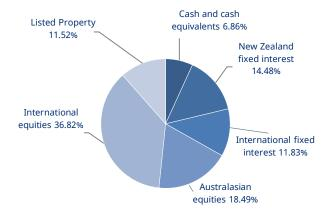
Ben had \$10,000 in the fund at the start of the year and did not make any further contributions. At the end of the year, Ben incurred a loss after fund charges were deducted of - \$422.00 (that is -4.22% of his initial \$10,000). Ben also paid \$0.00 in other charges. This gives Ben a total loss after tax of -\$422.00 for the year.



What does the fund invest in?


Actual investment mix

This shows the types of assets that the fund invests in.



Target investment mix

This shows the mix of assets that the fund generally intends to invest in.



Top 10 Investments

Name	% of fund net assets	Туре	Country	Credit rating (if available)
AMP Responsible Investment Leaders International Share Fund	37.50%	International equities	Australia	NA
2 Ausbil ESG Focus Fund	10.14%	Australasian equities	Australia	NA
iShares Mortgage-backed Securities ETF	1.56%	International fixed interest	United States	NA
New Zealand Government Bond 3% maturing 20/04/2029	1.08%	New Zealand fixed interest	New Zealand	AAA
Fisher & Paykel Healthcare Corporation Ltd	0.99%	Australasian equities	New Zealand	NA
New Zealand Government Bond 4.5% maturing 15/04/2027	0.86%	New Zealand fixed interest	New Zealand	AAA
New Zealand Government Bond 3.5% maturing 14/04/2033	0.78%	New Zealand fixed interest	New Zealand	AAA
New Zealand Government Bond 1.5% maturing 15/05/2031	0.77%	New Zealand fixed interest	New Zealand	AAA
Prologis Inc	0.75%	International equities	United States	NA
Mainfreight Limited	0.68%	Australasian equities	New Zealand	NA

The top 10 investments make up 55.11% of the fund.

Currency management

The fund targets an exposure to foreign currency shares (excluding Australian dollar shares) of 50% hedged back to the New Zealand dollar (on a net of tax basis). For all other asset classes, the fund targets 100% hedging of foreign currency exposures back to the New Zealand dollar. The underlying manager has the discretion to alter these target positions. See the Statement of Investment Policy and Objectives on the scheme register at **www.disclose-register.companiesoffice.govt.nz** for more information about currency management.

Hedging coverage, on a net of tax basis, for the Fund's exposure to foreign currency as at 31 March 2023 was 66.60%.



Key personnel

This shows the directors and employees who have the most influence on the investment decisions of the fund.

Name	Current Position	Time in current position	Previous/other position	Time in previous/other position
Kristen Kohere-Soutar*	Chair - Mercer (N.Z.) Ltd	3 years 4 months	Director - Mercer (N.Z.) Ltd (current)	5 years 7 months
Martin Lewington*	CEO - Mercer (N.Z.) Ltd	14 years 1 month	Head of Investments - Mercer (N.Z.) Ltd	3 years 8 months
Kylie Willment*	Chief Investment Officer, Pacific, Mercer Australia (Pty) Ltd	5 years 5 months	Senior Manager, Investment & Client Strategy - TCorp (NSW Treasury Corporation)	17 years 0 months
Padraig Brown*	Chief Investment Officer New Zealand, Mercer (N.Z.) Ltd	0 years 10 months	Head of Real Estate Investment Management, Mercer Australia (Pty) Ltd	11 years 2 months
Robert Kavanagh*	Head of Portfolio Management NZ - Merce (N.Z.) Ltd	9 years r 0 months	Vice President - Account Management, PIMCO Australia Pty Limited	7 years 0 months

^{*} Key personnel not named in a previous fund update for the fund due to change in Manager on 3rd March 2023.

Further information

You can also obtain this information, the PDS for the Mercer Ethical Leaders Diversified Funds and some additional information from the offer register at **www.disclose-register.companiesoffice.govt.nz**

Notes

- 1. On 3rd March 2023, Mercer (N.Z.) Ltd became the manager of the fund. The previous manager was Macquarie Asset Management Public Investments (NZ) Limited. From 3rd March 2023, the Macquarie Ethical Leaders Balanced Fund is called the Mercer Ethical Leaders Balanced Fund.
- 2. In previous quarters, the risk indicator has been calculated based on the weekly returns of the Fund. The basis of the risk indicator has changed to the monthly returns to be consistent with other investment options managed by Mercer (N.Z.) Ltd.
- 3. These returns are for the periods ending 31 March 2023.
- 4. The bar graph shows fund returns after the deduction of fees and tax, however, the market index returns are shown before any fees or tax are deducted.
- 5. GST is currently charged at 15% on 10% of the management fee in accordance with the non- binding IRD agreement with the Financial Services Council of New Zealand Incorporated on behalf of the funds management industry. GST on management fees is currently under review and therefore this percentage may change in the future.
- 6. The returns and tax calculations used in this example are the actual fund returns and tax charges (or rebates) for the year ended 31 March 2023. Net of tax returns can be more than gross of tax returns where, due to the fund's tax position, it receives a tax rebate rather than paying tax.

Other than Macquarie Bank Limited (MBL), none of the entities noted in this document are authorised deposit-taking institutions for the purposes of the Banking Act 1959 (Commonwealth of Australia). The obligations of these entities do not represent deposits or other liabilities of MBL. Any investments are subject to investment risk including possible delays in repayment and loss of income and principal invested. MBL does not guarantee or otherwise provide assurance in respect of the obligations of these entities, unless noted otherwise.

