

FUND UPDATE

FOR THE QUARTER ENDED 31 DECEMBER 2021

AMP Capital Investment Funds

AMP Capital Core Global Shares Fund

This fund update was first made publicly available on: 14 February 2022

What is the purpose of this update?

This document tells you how the AMP Capital Core Global Shares Fund has performed and what fees were charged. The document will help you to compare the fund with other funds. AMP Investment Management (N.Z.) Limited prepared this update in accordance with the Financial Markets Conduct Act 2013. This information is not audited and may be updated.

Description of this fund

The fund invests in shares listed on international share markets predominately in developed economies.

The portfolio is managed using a multi-manager approach and is diversified by region, manager and investment style. Actively managing the fund's exposure to each investment manager enables the fund to respond to changes in market themes which can drive share markets. Foreign currency exposures are not hedged back to New Zealand dollars.

Environmental, Social and Governance characteristics are integrated into the underlying investment managers' investment processes.

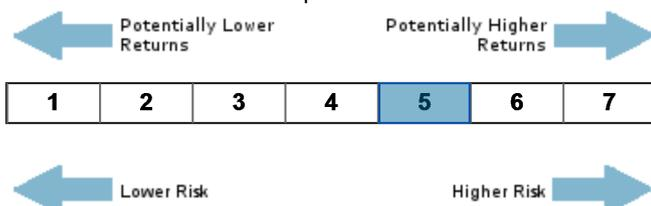
The underlying funds are PIE funds and the majority of these funds hold shares directly.

The performance objective of the fund is to provide a Gross Return (see note 1 below) above the return of the MSCI World ex Tobacco Index with net dividends reinvested on a rolling three year basis.

Total value of the fund	NZ\$82,695,426
The date the fund started	26 November 2007

What are the risks of investing?

Risk indicator for the AMP Capital Core Global Shares Fund:



The risk indicator is rated from 1 (low) to 7 (high). The rating reflects how much the value of the fund's assets goes up and down. A higher risk generally means higher potential returns over time, but more ups and downs along the way.

To help you clarify your own attitude to risk, you can seek financial advice or work out your risk profile at www.sorted.org.nz.

Note that even the lowest category does not mean a risk-free investment, and there are other risks that are not captured by this rating.

This risk indicator is not a guarantee of a fund's future performance. The risk indicator is based on the returns data for the 5 year period to 31 December 2021. While risk indicators are usually relatively stable, they do shift from time to time. The risk indicator will continue to be updated in future fund updates.

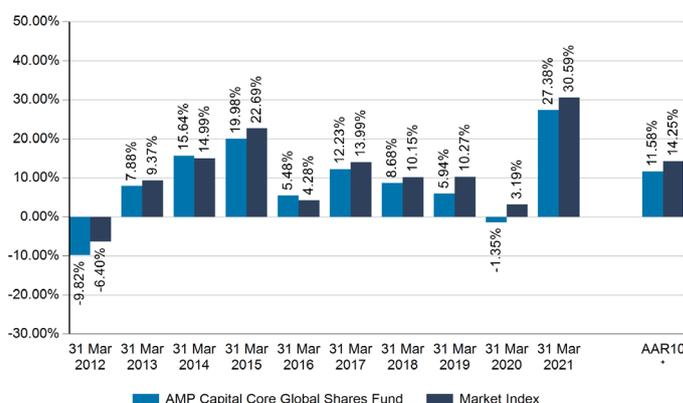
See the Product Disclosure Statement (PDS) for more information about the risks associated with investing in this fund.

How has the fund performed?

	Average over past 5 years	Past year
Annual return² (after deductions for charges and tax)	11.15%	19.85%
Annual return² (after deductions for charges but before tax)	12.41%	21.13%
Market index annual return² (reflects no deduction for charges and tax)	15.60%	28.15%

The market index annual return is based on the MSCI World ex Tobacco Index with net dividends reinvested (in NZD). Additional information about the market index is available on the offer register at www.companiesoffice.govt.nz/disclose.

Annual Return Graph³



* Average Annual Return for the last 10 years to 31 December 2021

This shows the return after fund charges and tax for each of the last 10 years ending 31 March. The last bar shows the average annual return for the last 10 years, up to 31 December 2021.

Important: This does not tell you how the fund will perform in the future.

Returns in this update are after tax at the highest prescribed investor rate (PIR) of tax for an individual New Zealand resident. Your tax may be lower.

What fees are investors charged?

Investors in the AMP Capital Core Global Shares Fund are charged fund charges. In the year to 31 March 2021 these were:

	% of net asset value
Total fund charges	1.42%
Which are made up of:	
Total management and administration charges	1.42%
Including:	
Manager's basic fee (excluding GST)	1.15%
Other management and administration charges (including GST)	0.27%
Total performance-based fees*	0.00%

*The performance fees paid or rebated vary from year to year depending on the outperformance of the underlying funds. The fees in the PDS are based on investment managers' average positive outperformance over the last five years. However, the performance fees in this fund update are based on actual fees paid (or rebated) for the year to 31 March 2021.

See The PDS for the AMP Capital Investment Funds Global Shares Funds for more information about the basis on which performance fees are charged.

Investors may also be charged individual action fees for specific actions or decisions (for example, for withdrawing from or switching funds). See the PDS for the AMP Capital Investment Funds Global Shares Funds on the offer register at www.companiesoffice.govt.nz/disclose for more information about those fees.

Example of how this applies to an investor⁴

Small differences in fees and charges can have a big impact on your investment over the long term.

Jeff had \$10,000 in the fund at the start of the year and did not make any further contributions. At the end of the year, Jeff received a return after fund charges were deducted of \$2,864 (that is 28.64% of his initial \$10,000). This gives Jeff a total return after tax of \$2,738 for the year.

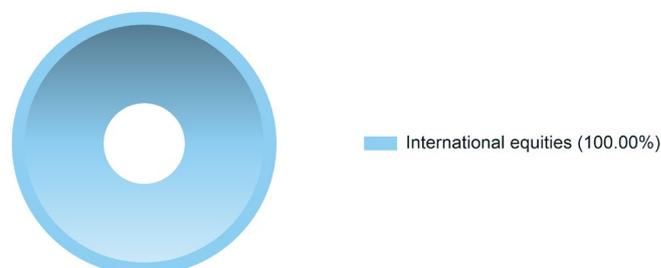
What does the fund invest in?

This shows the types of assets that the fund invests in.

Actual investment mix



Target investment mix



Top 10 investments

	Name	% of Fund net assets	Type	Country	Credit Rating (if applicable)
1	Orbis Global Equity LE Fund	30.04%	International equities	Australia	N/A
2	Microsoft Corp	3.92%	International equities	United States	N/A
3	Alphabet Inc (Class A)	2.11%	International equities	United States	N/A
4	Alphabet Inc (Class C)	1.99%	International equities	United States	N/A
5	UnitedHealth Group Inc	1.61%	International equities	United States	N/A
6	Visa Inc	1.33%	International equities	United States	N/A
7	AstraZeneca PLC	1.31%	International equities	United Kingdom	N/A
8	Walmart Inc	1.21%	International equities	United States	N/A
9	iShares MSCI South Korea ETF	1.15%	International equities	United States	N/A
10	iShares MSCI EAFE ETF	1.11%	International equities	United States	N/A

The top 10 investments make up 45.78% of the fund.

Key personnel

Name	Current position	Time in current position	Previous or other current position	Time in previous or other current position
1 Rebekah Swan	Managing Director and Head of Client Services, AMP Capital Investors (New Zealand) Limited	1 year 2 months	ESG Investment Specialist, NZ and Head of Product, AMP Capital Investors (New Zealand) Limited	1 year 8 months
2 Vicky Hyde-Smith	Head of Fixed Income, AMP Capital Investors (New Zealand) Limited	4 years 10 months	Co-Head of Fixed Income, AMP Capital Investors (New Zealand) Limited	10 months
3 Grant Hassell	Global Head of Fixed Income, AMP Capital Investors Limited	3 years 1 month	Managing Director, AMP Capital Investors (New Zealand) Limited	3 years 8 months
4 Trent Loi	Portfolio Manager, Market Solutions, AMP Capital Investors Limited	8 years 1 month	Senior Analyst, AMP Capital Investors Limited	1 year 8 months
5 Michael Gray	Head of Investments NZ, AMP Capital Investors (New Zealand) Limited	9 months	Founder of MJ Gray Consulting Limited	6 months

Further information

You can also obtain this information, the PDS for the AMP Capital Investment Funds Global Shares Funds, and some additional information from the offer register at www.companiesoffice.govt.nz/disclose.

Notes

1. Gross Return is the return before the deduction of tax, expenses and fees and assumes all income is reinvested.
2. These returns are for the periods ending 31 December 2021.
3. The bar chart shows fund returns after the deduction of fees and tax, however, the market index returns are shown before any fees or tax are deducted.
4. The returns and tax calculations used in this example are the actual fund returns and tax charges (or rebates) for the year ended 31 March 2021. Net of tax returns can be more than gross of tax returns where, due to the fund's tax position, it receives a tax rebate rather than paying tax.

CONTACT US

If you have any enquiries about your investment or any of AMP Capital's products or services please call us on 0800 400 499.